CommonGround22



Sway Cool Reading

Ruth Okoye

Saturday, February 5, 2022



Ruth Okoye

Director of K12 Initiatives The Source for Learning Brought to you by **The Source for Learning, Inc.,** a nonprofit that has been providing educational resources for more than 40 years.



Resources for Today's Session

Complete the form with your name & email for access to the slide deck and a few extras that we'd love to share with you.

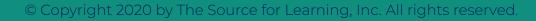


https://bit.ly/3rRomij

© Copyright 2022 by The Source for Learning, Inc. All rights reserved.

Agenda

- 1. Intro Sway Cool Reading Strategy
- 2. Materials used in creating the activities
- 3. Demo Sample Sways
- 4. Sway How-to



Sway: The swiss army knife of tech tools

Self-Paced Reading



SELF-PACED

activities that students can work on independently which allow them to take the time they need... Õ

DIFFERENTIATED

Allows teacher to differentiate, provide guided instruction with scaffolding for all students, be available to assist those who struggle and need more help (work on the skills with a group of students)



PRACTICE

Use when the activities have already been introduced and students are able to handle working independently.



- Activating prior knowledge
- Asking questions while reading
- Visualizing
- Checking for understanding while reading
- Drawing inferences
- Summarizing or retelling
- Graphic organizers



Strategies



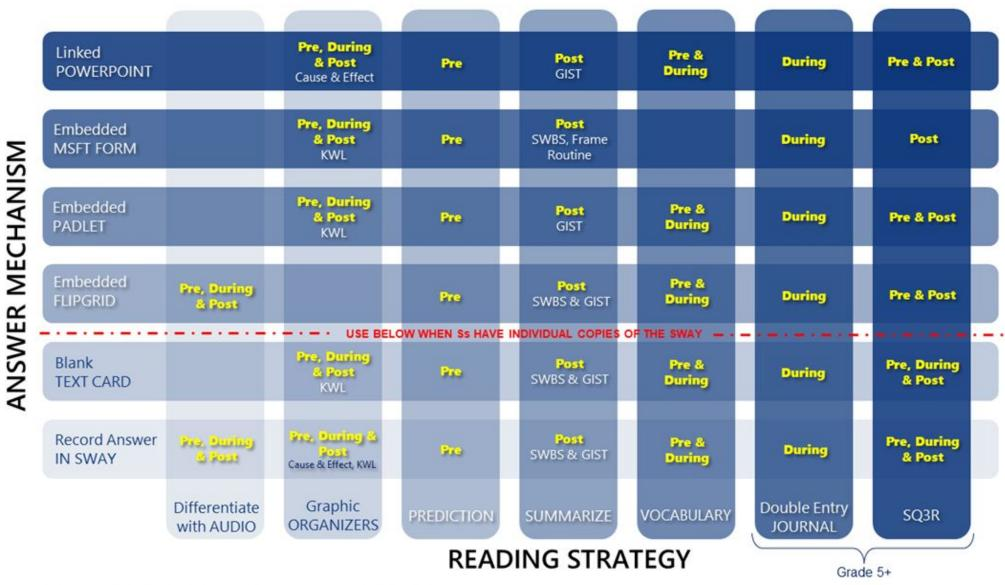
Step 1: Gather your materials

Step 2: Add them to a Sway

Step 3: Decide how to keep students accountable

of they make common and experience modify (free Office on the web), or an individual copy made using use. either a copy reading 9 an individual appropriate the Sway. Students use Given the age facilitate teachers not all strategies will be instructional materials, (M365). help to modify Sway. The teacher creates 9 designed template access students, S This matrix Sway to G from your and

READING STRATEGIES & ANSWER MECHANISM MATRIX



Note: The SWBS Summary Strategy = somebody-wanted-but-so

Activate Prior Knowledge

- Image
- Video
- Vocabulary Flash Cards
- Anticipation Guide



Asking Questions while Reading

- Graphic organizer to fill in
- Slides to fill in
- Provide link to passage
- Provide read aloud



Visualize what was read

- Drawing program
- Create a comic
- Use a photo program like Big Huge Labs



Draw Inferences


It says - I Say - and So O-Q-I chart o Use a form Use a Padlet Shelf • Use a slide Use Jamboard



Summarizing

• 3-2-1 Strategy • Gist statement • \$2 summary • Padlet Use a slide • Use a form





Putting it all together

- Sample Sways
- How to

Redeem Code: T-ROA997722

- 1. Log into the Microsoft Educator Center (MEC)
- 2. Click on your profile icon (currently a round circle in the upper right that includes your initials). Select Redeem Achievement Code.
- 3. Enter the code in the dialog box that pops up.
- 4. Don't forget to click the blue "Redeem" button when you are finished entering the code.



Resources for Today's Session

Complete the form with your name & email for access to the slide deck and a few extras that we'd love to share with you.



https://bit.ly/3rRomij

© Copyright 2022 by The Source for Learning, Inc. All rights reserved.



© Copyright 2021 by The Source for Learning, Inc. All rights reserved.