

Game-Based Learning for Multilingual Learners

Tuesday, June 25 10:30 AM - 12:00 PM POSTER


# ISTE24



# Melissa Henning

# @MrsMHenning Pennsylvania

Brought to you by **The Source for Learning, Inc.,** a nonprofit that has been providing educational resources for more than 40 years.



# **Resources for Today's Session**

Complete the form with your name & email for access to the slide deck and a few extras that we'd love to share with you.



### https://bit.ly/TFISTE24

© Copyright 2024 by The Source for Learning, Inc. All rights reserved.

# **Multilingual Learners**

- Two or more languages
- 1 of every 10 in public school
- 5 million in USA public schools






# **Multilingualism and Diversity**

- Different backgrounds, cultures, and experiences.
- Differentiate to meet the needs of the diverse class.
- Multilingualism is a strength, not a weakness.



# **Games for Multilingual Learners**









### Description

Find 1,000s of ready-to-go materials including videos, games, and resources. Search by language the student speaks or by the language you want the video to be shown. You can also create 5 of your own videos (FREE) with activities each month.



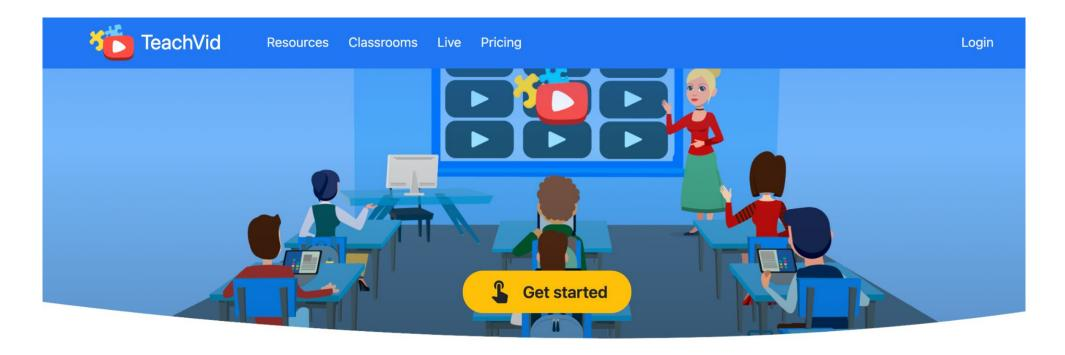
### **Grade level**

If the activities are done as a class, this tool will work for K-12. However, since some reading and computer skills are necessary for using this site independently, the grade level recommendation would be grades 2-12.

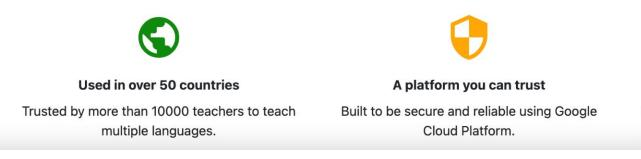


### **Multilingual learners**

Multilingual students can use this site to hear the videos in their native language, while they see the text in the learned language. For example, the videos may be in English - with Spanish written on the screen. Activities are also adaptable.



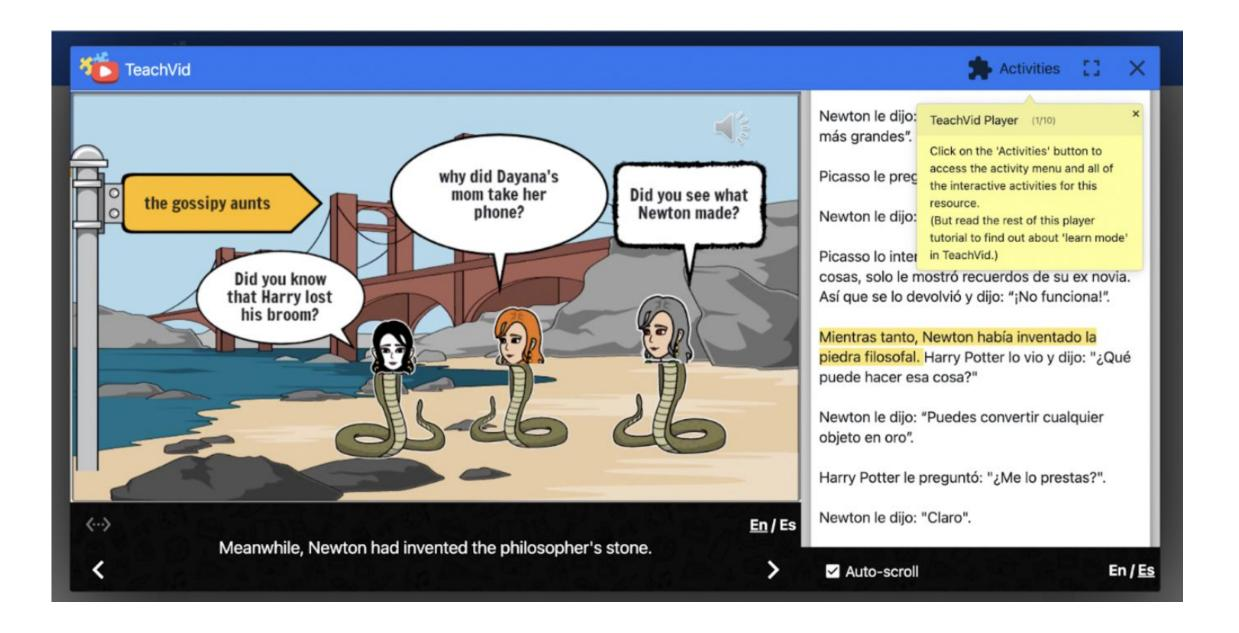
### Teach any language with YouTube + TeachVid

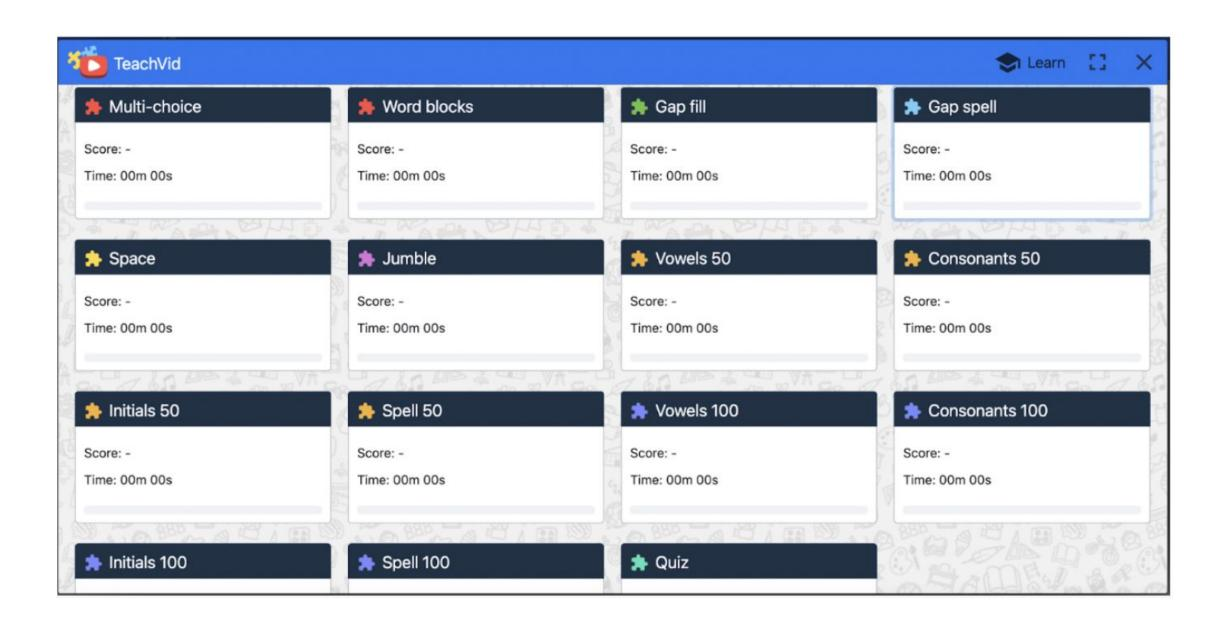




Free use for teachers & students

Or subscribe to one of our paid plans to unlock additional features.





# FluentKey



### Description

FluentKey offers game-based learning activities in 14 languages (including American Sign Language). Students view a video clip and answer listening comprehension questions as they go. Transcripts are available (to preview the video content).



### **Grade level**

When students are using this site on their own, some basic reading skills are required. For that reason, grades 2-12 would find FluentKey most beneficial.



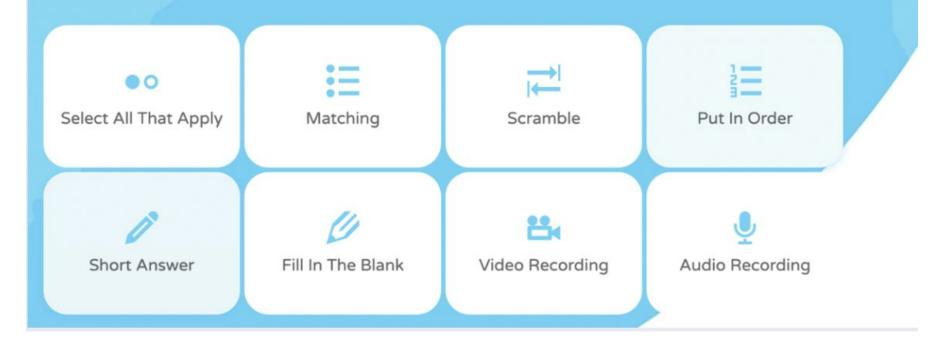
### **Multilingual learners**

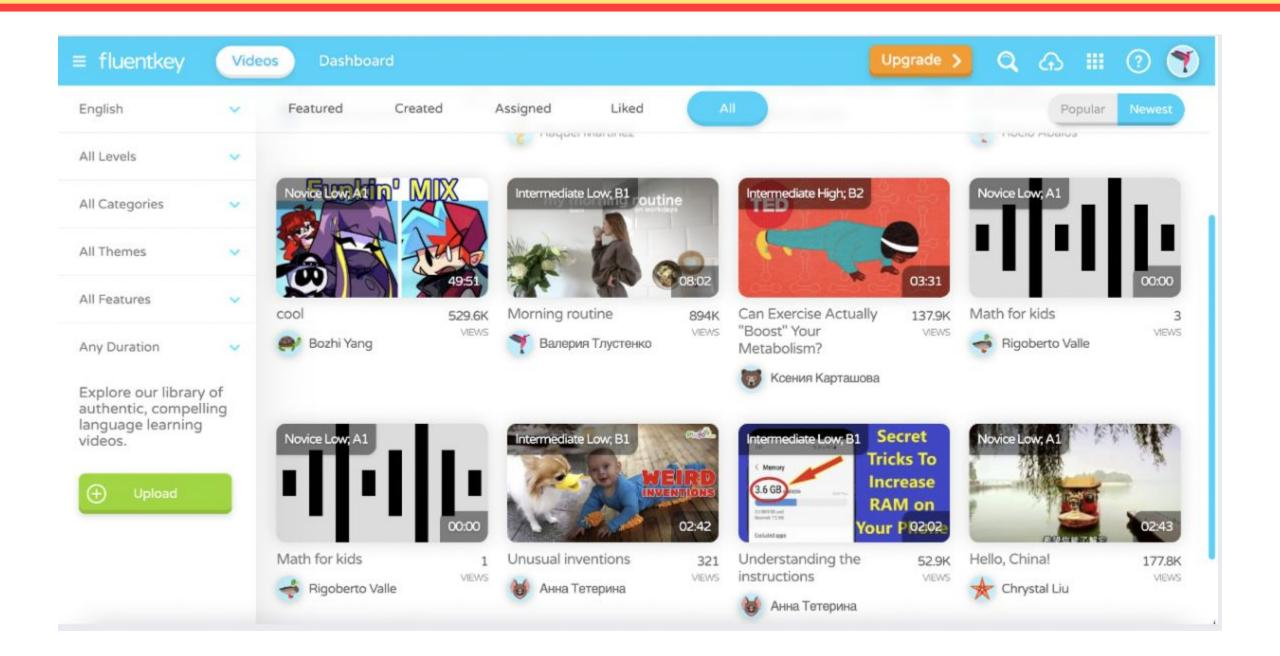
Listening skills are an important skill for all learners, including multilingual. FluentKey offers listening and reading skill practice in a fun and engaging format.

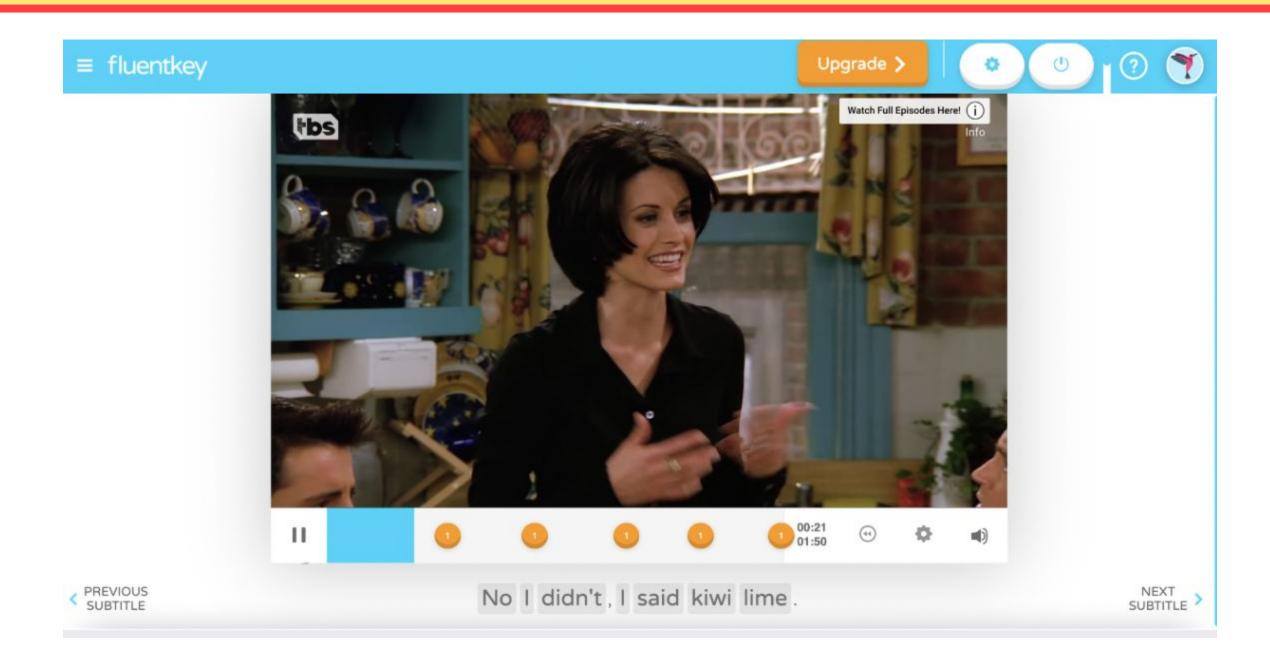
### **Every Video is an Interactive Lesson**

Supercharge learning with unique tools designed for language students like interactive quizzes, speaking training, and instant feedback.

Check out our question types:







# Ba Ba Dum



### **Description**

This gamified website does not require any registration, unless you want to keep track of progress. There are 21 languages offered and 5 game types to choose from (including drag-and-drop fill in the blank, multiple choice, and matching.




### **Grade level**

Ba Ba Dum could be used by students in any grade level as the words are both shown on the screen and shared audibly for those who cannot read. There are also images available, rather than words.



### **Multilingual learners**

This gaming tool gives students practice in class or on their own in many different languages. This could also be useful for teachers to learn some key phrases in the students' languages or even in world language class.












 $\clubsuit$   $\leftarrow$  Sign in to save your progress









 $\clubsuit$   $\leftarrow$  Sign in to save your progress





### Description

Use this resource with no registration required to learn over fifty languages! The games require students to read, listen, and speak. Click the microphone to record and listen to your voice. There is also a special area dedicated for ESL students.



### **Grade level**

This site does require some basic reading skills, so it would be recommended for grades 2-12.



### **Multilingual learners**

This resource allows students to input the language that they know and the language they would like to learn. Visit the ESL section to find additional ideas. Remember, this site does not require registration and also does not save work, consider having students screenshot their progress.

### LingoHut

#### LEARN AFRIKAANS 🔻 0 You O) ESL BLOG 1000 f



Eearn Afrikaans



🕑 Learn Albanian



Eearn Arabic





Eearn Belarusian




Elearn Bulgarian



Eearn Catalan







🕞 Learn Armenian

LingoHut		0	You Tube	f	0	LEARN ENGLISH <del>•</del>	BLOG
Meet someone :: English vocabulary							
Hello Hello	Good morn Buenos di		$\triangleright$	)			
Good afternoon Good afternoon	Good night good nigh		$\triangleright$	)			
What her name? Cual es su nombre?	My name is My name		$\triangleright$	)			
I'm sorry I didn't hear you Sorry, I didn't hear you	Where do y En donde		$\triangleright$	)			
Where are you from? Where are you from?	How are yo How are y		Þ	)			

# LyricsTraining



### Description

LyricsTraining provided interactive videos that are used to create engaging games for students to listen and choose from a multiple choice response or fill-in-the-blank response. There are many languages, difficulty levels, and topics/categories.



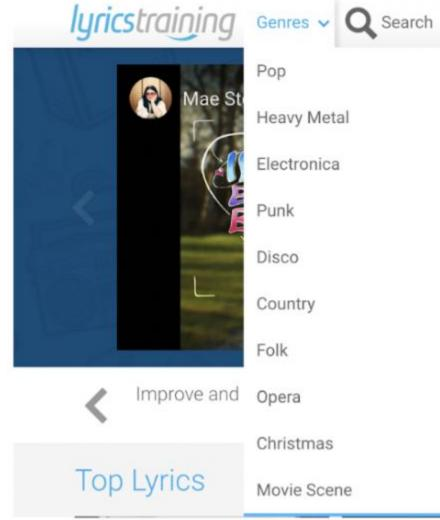
### **Grade level**

If you are playing this game as a class, all ages can play! If you are having students participate individually on their own device, this resource would work for students with basic reading skills (grade 2 and above).



### **Multilingual learners**

While all of these listening games are useful for multilingual learners, you are also able to upload your own videos and questions to create your own personalized exercises related to what your class is learning.

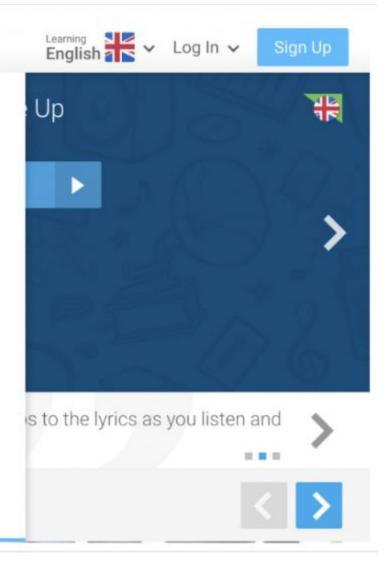


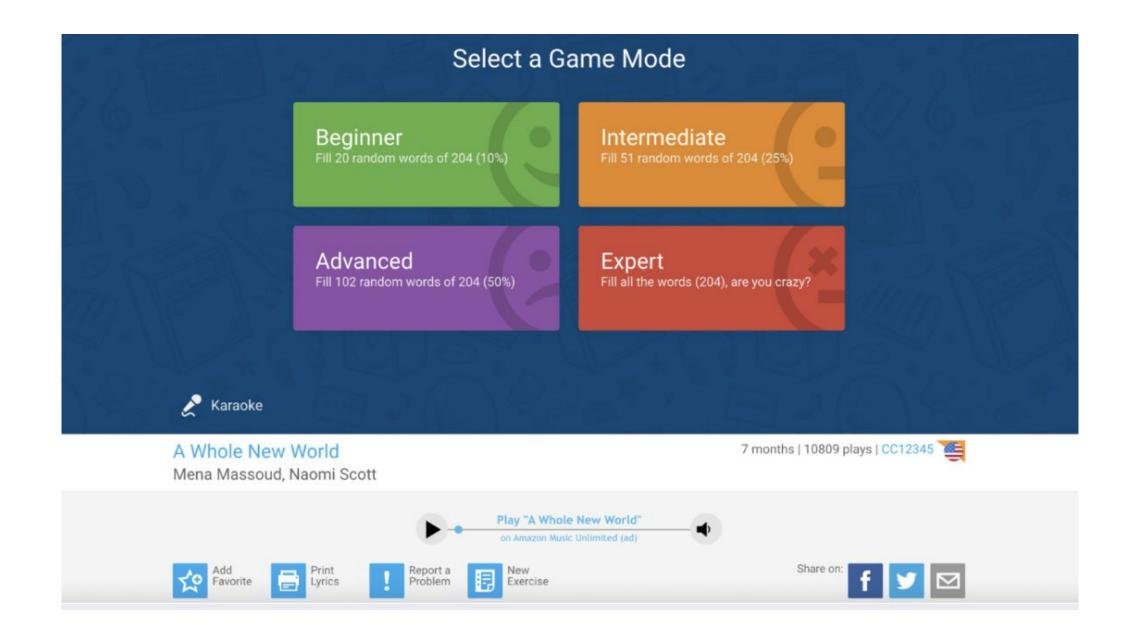
Rock Hard Rock Hip-Hop/Rap Alternative Rhythm & Blues Funk Reggae Jazz Christian/Gospel Soundtrack World

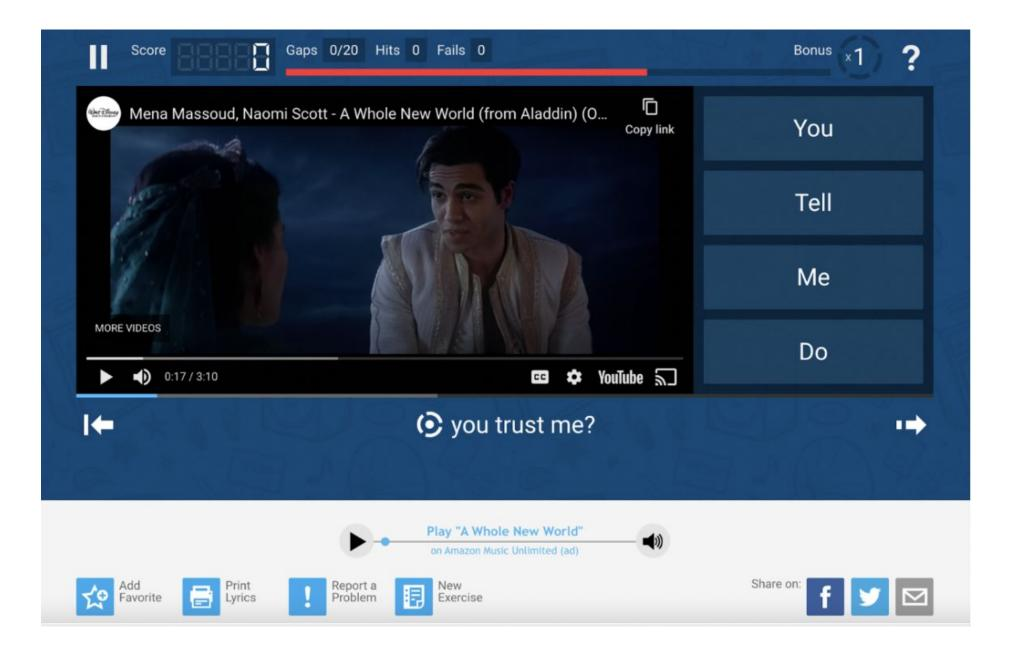
TV Show

## Dance Indie Soul Latin Blues Classical Children's Music

Others









# Games to Learn English



### Description

This site offers over 35 learning games. Topics range from months to weather to clothes to past tense and many others. There is no need to sign-in and students can be provided with the direct link to individual games. Don't miss the educator section.



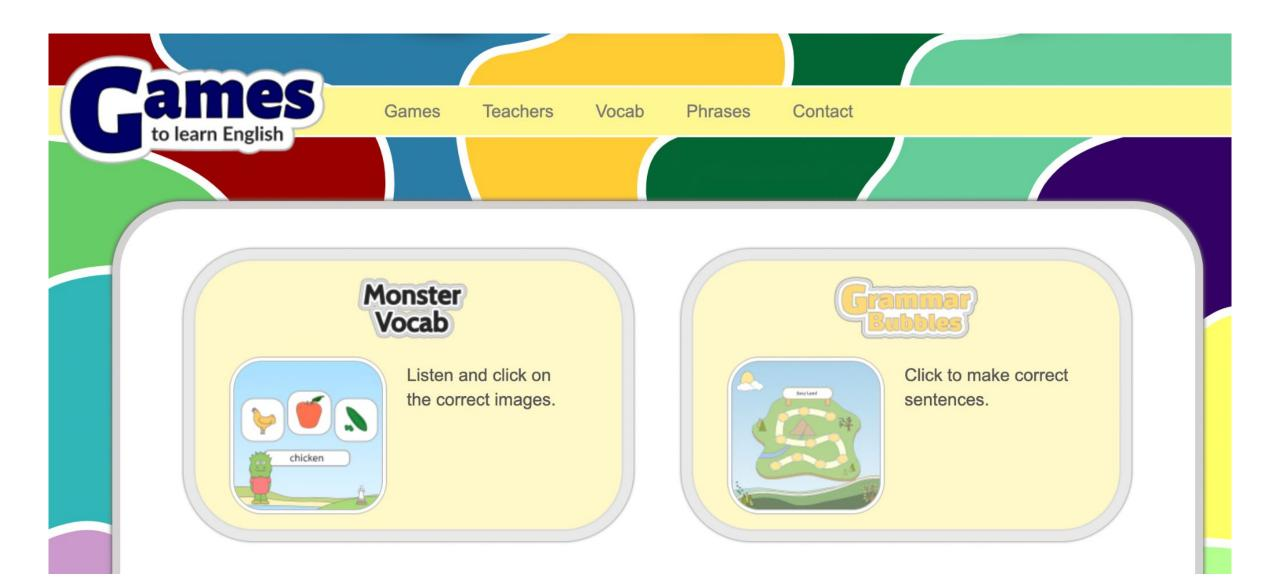
### **Grade level**

With simple instructions (and audio included), language learners of any age could use this web resource.

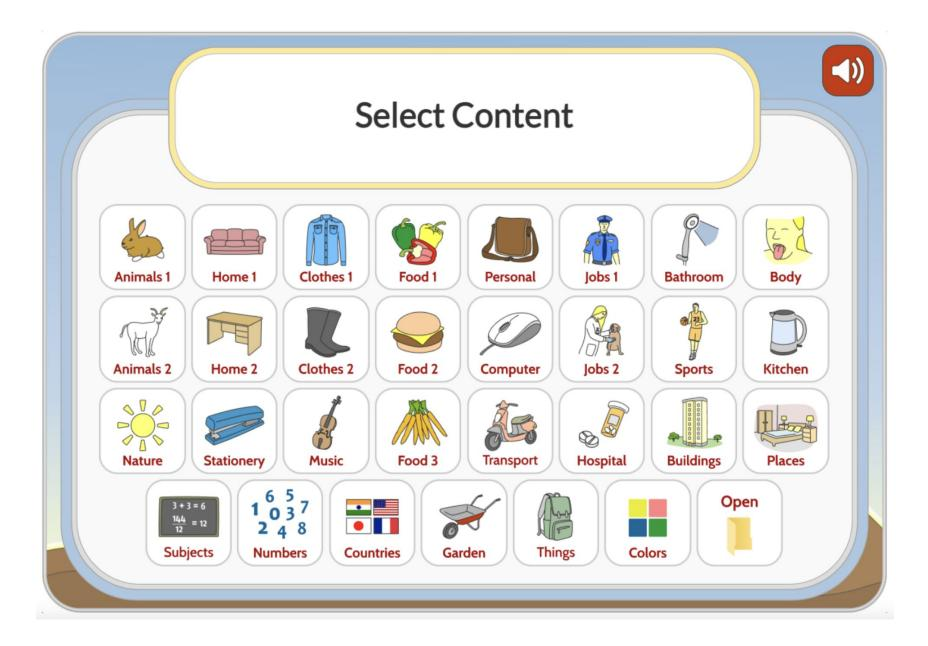


### **Multilingual learners**

This is a very simple site that can help beginning English speakers to learn the basics of the language. The site also includes audio, which is perfect for the younger learners.











### Description

Probably the most popular of the gaming tools for multilingual learners, Duolingo provides individualized gaming experiences in over thirty different languages. The games include reading, listening, speaking, and writing.



### **Grade level**

As this tool does require some very minimal reading experience, any student in grade one or above would be fine with this resource.



### **Multilingual learners**

One feature that is especially helpful to multilingual learners that are learning English is that you can input the language that you are speaking and the language you are learning.

### duolingo

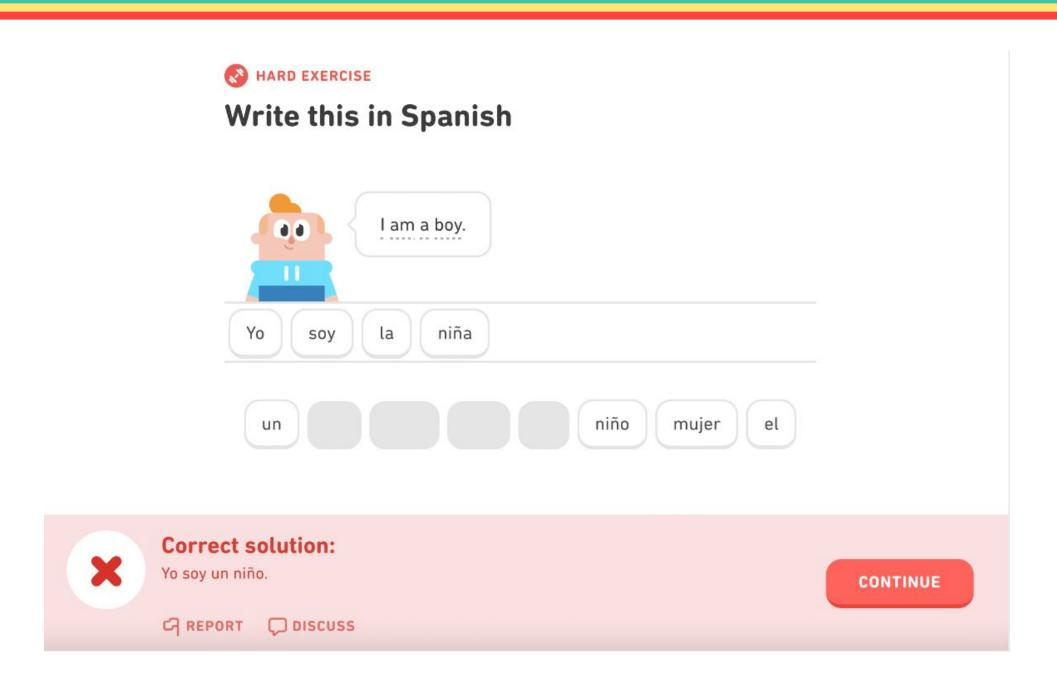
#### SITE LANGUAGE: ENGLISH 🗸



#### GET STARTED

#### I ALREADY HAVE AN ACCOUNT

📼 SPANISH 🚺 FRENCH 🛑 GERMAN 🚺 ITALIAN 🚫 PORTUGUESE 🚍 DUTCH 💽 JAPANESE



duolingo	for schools	Get set up! 60%	🔨 Discuss 💿 Help 💮 MelissaHen973228 🗸
	X Classroom	nfo Students	Setup instructions
		Create a classroom	
		Name of your classroom e.g., Afternoon Spanish B	]
		My students are studying Spanish	
		My students speak   English	
	Back		

# Magic School



### Description

Magic School is an AI tool that you can use to produce games, questions to go along with YouTube videos, Jeopardy review games, and more. The best part is the ability to click to translate all of the AI created activities into countless other languages.



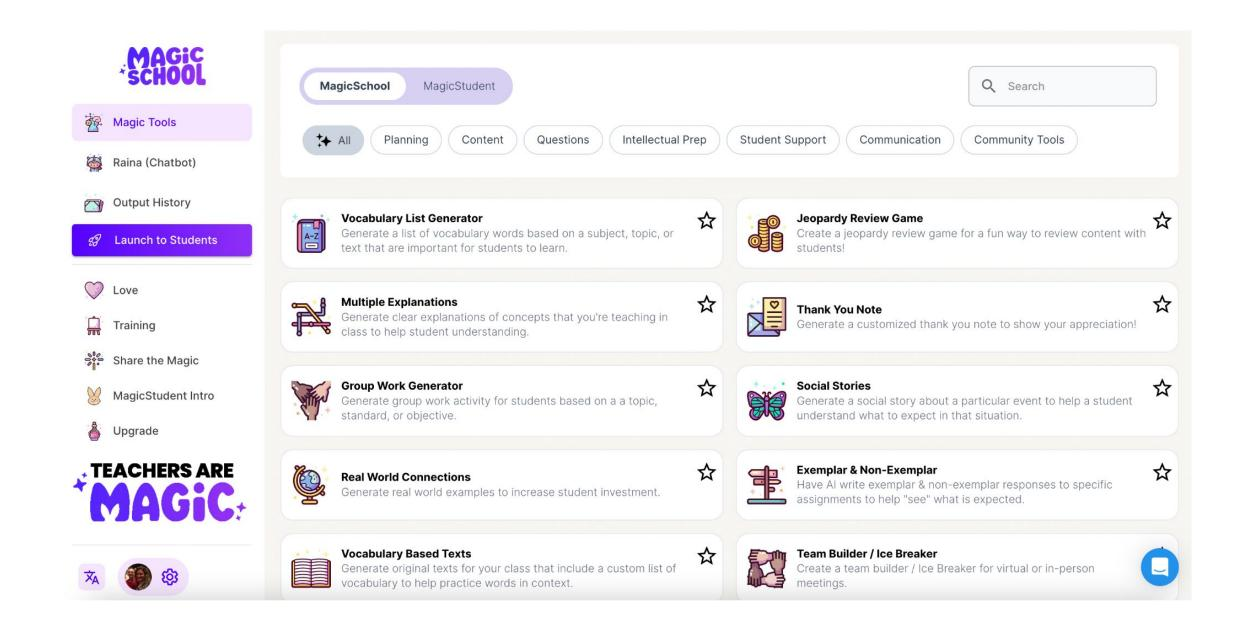
### **Grade level**

This site does include a read aloud feature with each of the Al tools, making this site helpful to nonreaders. For this reason, Magic School could be used by students as young as kindergarten.



### **Multilingual learners**

The most powerful part of this web tool is the ability to translate any Al created questions, quizzes, and content. This allows multilingual learners to read content in their native language with one click of a button.



#### C Clear Inputs 🚽 🛧 Exemplar

#### YouTube Video Questions

Generate guiding questions aligned to a YouTube video.

#### Grade level:

3rd grade

#### Number of Questions:

3

#### **Question Type:**

Multiple choice

#### Video ID or URL:

https://www.youtube.com/watch?v=8pIIOX\_V25Q or 8pIIOX\_V25Q

#### Generate

#### YouTube Video Questions 🧪 Edit Prompt 🗸

#### **Multiplying Fractions: Video Comprehension Questions**

#### 1. What is the first step when multiplying two fractions?

- a. Add the numeratorsb. Subtract the denominators
- c. Multiply the numerators
- d. Divide the denominators

#### 2. What is the second step when multiplying two fractions?

- a. Add the denominators
- b. Subtract the numerators
- c. Multiply the denominators
- d. Divide the numerators

### 3. What is the purpose of simplifying the resulting fraction after multiplying?

a. To make the fraction easier to readb. To make the fraction more complexc. To make the fraction smallerd. To make the fraction larger

#### 4. In the example of $2/7 \times 3/4$ , what is the final simplified answer?



Always review content for accuracy and bias; use professional judgment and comply with school policies.

#### YouTube Video Questions 🧨 Edit Prompt 🗸

#### **Multiplying Fractions: Video Comprehension Questions**

#### 1. What is the first step when multiplying two fractions?

a. Add the numerators b. Subtract the denominators c. Multiply the numerators d. Divide the denominators

#### 2. What is the second step when multiplying two fractions?

a. Add the denominators b. Subtract the numerators c. Multiply the denominators d. Divide the numerators

#### 3. What is the purpose of simplifying the resulting fraction after multiplying?

a. To make the fraction easier to read

- b. To make the fraction more complex
- c. To make the fraction smaller
- d. To make the fraction larger

#### 4. In the example of $2/7 \times 3/4$ , what is the final simplified answer?

#### Translate Questions Length Summarize Custom



Always review content for accuracy and bias; use professional judgment and comply with school policies.

#### 4. I eksempelet med 2/7 × 3/4, hva er det endelige, forenklede svaret?

a. 1/2 b. 3/14 c. 6/28 d. 3/7

#### 5. I eksempelet med 4/5 × 3/6, hva er det endelige, forenklede svaret?

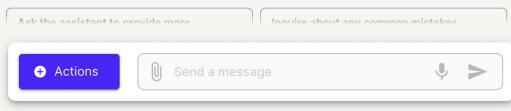
a. 2/3 b. 2/5 c. 2/15 d. 12/30

#### Fasit:

1. c. Multipliser tellerne <00:00:32 - 00:00:44> 2. c. Multipliser nevnerne <00:00:32 - 00:00:44> 3. a. For å gjøre brøken enklere å lese <00:00:53 - 00:01:06> 4. d. 3/7 <00:01:15 - 00:01:28> 5. a. 2/3 <00:01:46 - 00:02:01>

Copy 🕒 Export 🌒 Read Aloud : More

16 91



Always review content for accuracy and bias; use professional judgment and comply with school policies.



© Copyright 2024 by The Source for Learning, Inc. All rights reserved.

# **Resources for Today's Session**

Complete the form with your name & email for access to the slide deck and a few extras that we'd love to share with you.



### https://bit.ly/TFISTE24

© Copyright 2024 by The Source for Learning, Inc. All rights reserved.